# Tire Changer Accessories

For Hunter Automatic and Conventional Tire Changers



The standard Auto34 & Auto28 tire changers come equipped to handle virtually all common tire and wheel combinations. Certain specialized applications can be handled or optimized with accessories.

#### **TCA-Series Standard Accessories:**

A. Quick Clamp **B.** Traction Bar

C. Lubrication Oil

D. Paste Brush

E. Paste

F. Pin Protector (2)

**G.** Pin Extension

H. Support Plate Cover (2)

I. Operation DVD

J. Air Chuck

**K.** Bead Starting Tool

L. Glasses

M. Cone two-sided

N. Toolhead (2)

(RP6-G1000A80)

(RP6-710090730)

(148-133-2)

(RP6-1506)

(RP6-3784)

(RP6-710090480)

(RP6-710012940)

(RP6-710013421)

(5811-T)

(145-341-2)

(221-659-2)

(179-15-2)

(RP6-1157)

(RP6-710014120)





The following options can be used to enhance serviceability of specialized applications.

#### **TCA-Series Optional Accessories:**

A. TCA34 Wheel Lift (20-2236-1)
B. Pax Kit (TCA34 Only) (RP6-G1000A73)
C. Flange Plate Kit (RP6-G1000A87)
D. Mirror (TCA34 Only) (RP6-G1000A86)
E. Contoured Press Head (RP6-G1000A94)
F. 19.5 Adaptor (20-2341-1)
G. TCA28 Wheel Lift (20-2517-1)







Servicing large, heavy SUV, light-truck and custom wheels requires extra effort. The optional pneumatic wheel lift helps lift wheels to prevent potential injuries and fatigue from lifting heavy wheels into place.

The pedal-controlled wheel lift quickly raises the wheel, leaving the technician's hands free to control the wheel and position it on the tire changer clamping system.

A wheel lift can be ordered with newly purchased tire changer or separately as a retrofit kit. See the chart below for part numbers.



	Base Tire Changer	Model Number with Wheel Lift Included	Wheel Lift Part Number If Ordered Separately
	TCA34	TCA34W	20-2236-1
ΕV	ZA TCA28	TCA28W	20-2517-1
	TC3710E	TC3710EW	20-2201-1
	TC3510E	TC3510EW	20-2201-1
	TCX575	TCX575W	20-2044-1
	TCX550EBPS	TCX550EWBPS	20-2044-1
	TCX535A	TCX535AW	20-2045-1
	TCX535E	TCX535EW	20-2045-1
	Other TCX500		20-2045-1



# Integrated Wheel Lifts Boost Productivity... Help Prevent Injury and Fatigue



The Hunter Wheel Lift System makes servicing large wheels easy! Roll the wheel on the lift...



... activate the automated lifting device by pressing the lift foot pedal.



The lift automatically positions the wheel at an ergonomic height. Simply position wheel as needed.† It's that easy!







## Standard Accessory Packages

Each Hunter TC-Series tire changer includes a variety of accessories to help service a wide range of tire and wheel combinations.



**Bead Press Arm (20-2502-1)** Suitable for TC3700, TC3510 and TC3500 series tire changers.

	NEW!							
	Part #	Description	TC3715	TC3710	TC3510HP	TC3510		
A	20-2502-1	Bead Press Arm	X					
В	RP6-G1000A23	Force Multiplier	X	X	X			
C	RP6-G1000A67	28" Bead Depressor Tail	X	X	X	X		
D	RP6-G1000A7	Mechanical Bead Roller	X	X	X	X		
E	RP6-710013421	Wheel Support Plate Cover (2)	X	X				
F	RP6-710012940	RP6-710012940 Drive Pin Extension		X				
G	RP6-710090480	Pin Protector (2)	X	X				
Н	RP6-7900113100	Storage Bracket	X	X	X			
ı	RP6-11522	Quick Disconnect Shaft			X			
J	RP6-8703	Shaft Protector Sleeve			X			
K	RP6-1156	Cone Protector			X			
L	RP6-1460	Short Cone (2)			X			
M	RP6-G1000A8	Mounting Belt			X			
N	RP6-G800A11	Shovel Protector (2)	X	X	X	X		
0	RP6-G1000A11	"HM" Bead Lever	X	X	X	X		
P	RP6-0326	Bead Protector Sleeve	X	X	X	X		
Q	RP6-8659	External Rubber Clamp Jaw			X	X		
R	RP6-1506	Paste Brush	X	X	X	X		
S	RP6-3784	Mounting Paste	X	X	X	X		
T	148-133-2	Lubrication Oil	X	X	X	X		
U	145-341-2	Air Chuck	X	X	X	X		
V	179-15-2	Safety Glasses	X	X	X	X		
W	221-675-2	Extra Mount Head	X	X	X	X		
X	RP6-1157	Two-Sided Cone	X	X				











TC3510-HP

TC3510



**19.5 Adaptor (20-2341-1)**Adapts large centerbore wheels to TC3700 and Auto34 tire changers.



Rubber Protection Plate for TC3700 & TCA34 Tire Changers (RP6-710013421) Protections plate is soft for protecting reverse rims. Intended to be removed when not in use to protect reverse wheels.



TC3700 (RP6-G1000A87) Useful for plastic-faced wheels and/or reverse wheels where maximum finish protection is needed.

**Flange Plates for** 



for TC3700 & TCA34 (RP6-710090480)
Plastic cap protects lug holes of reverse wheels when clamped face down.

**Drive Pin Protectors** 



**Mechanical Bead Roller (RP6-G1000A7)** 

Pushes the upper bead of the tire below the right hand area of the mount head keeping the tire in the proper location during mounting. Eliminates extra work to mount stiff tires.



Plastic Shovel Protectors (1 ea.) (RP6-G800A11)

Clip-on side shovel protectors prevent metal-tometal contact when bead loosening, preventing damage to the wheel.




#### Polymer Mount/Demount Head (1 ea.) (221-675-2)

Rides closer than steel designs, reducing stress to beads when demounting and mounting low-profile tires. Wear component designed to protect the tire and rim.

#### **Polymer Mount/Demount Heads** (6 ea.) (221-675-2-B)

Receive the benefits of quantity discount pricing.



#### **Polymer Head Tire Changer** Maintenance Kit (20-1506-1)

Provides convenient way to store maintenance items at the tire changer. Kit includes:

- A. Nylon Mesh Storage Bag
- **B.** Polymer Mount/Demount Heads (6 ea.) (221-675-2)
- C. Bead Lever Protector Sleeves (6 ea.) (RP6-0326)

(166-51-2)



Mount/Demount Head, Motorcycle & Extra Small Wheel (RP6-G1000A15)

Replacement polymer mount/demount head. Included in motorcycle kits #RP6-2053 and #RP6-3794.





#### 30 Rimsled & Four-Mount Head Kit (RP6-G1000A91K)

Provides additional protection for painted or plastic-clad rims. Rimsled only fits "black" mount heads supplied in kit.



#### **Heavy-Duty Paste Bucket Mounting** Bracket (RP6-0223)

Fits 3.5 kg and 5 kg size buckets. Easily installed on any convenient surface by installing two 5/16" bolts at 2" apart.



Storage Bracket (RP6-7900113100)

For storage of the center-shaft or center support when not in use. Attaches to the storage tray by drilling two small holes.



Extension Arm Kit for TC35XX/ TC3250 (4 ea.) (RP6-G1000A17)

Extension arms available without column extension plate.



Rim Securing Device TC35XX, TC3250 (RP6-1485)

For internal clamping of conical or greasy wheels. Prevents damage to rim surface coating.



External Rubber Clamping Jaw for TC35XX /TC3250 (1 ea.) (RP6-8659)

For external clamping of reverse drop center rims. Not compatible with first generation RP6-4177.



Clamping Jaw - Steel (1 ea.) (RP6-2252)

Replacement steel jaw for clamping arm. For securing wheels when marring inside of rim is of no concern.



#### Flange Plate, Center Support Ring

For wheels with extra-large center holes. Attaches to center support.

- For TC35XX/TC3250 "QD" Systems (RP6-13911) 210 mm diameter
- For TC3250/3500 (RP6-4140) 200 mm diameter



**Blast Inflator Retrofit Kit** (RP6-710290860)
Kit to retrofit existing TC3250 or TC3500 with new Blast Inflation System.





#### Cam Plate Spacer (1 ea.) (RP6-13613)

To raise the cam plate on the clamping system for "non-reversed" traditional wheels on the cam plate assembly (4 required).



### **Quick Disconnect Center Shaft** (RP6-11522)

Replaceable Center Shaft with quick disconnect coupler allows additional clamping accessories to be utilized including cam plate and cones. Interchange coupler bolt is not included.



## Shaft Cover, Wheel Hub Protector Sleeve (RP6-8703)

The Protector Sleeve protects the wheel hub from potential shaft contact. Installs over the top of the center shaft (RP6-11522) when installing or removing a wheel from the Center Shaft Kit.



# Cam Plate Assembly (RP6-13599)

For clamping without the need to use the internal rubber pads or external extension arms or jaws. A must if lifting and servicing reversed drop center wheels larger than 20" with the wheel lift. Shown with Rubber Pads (RP6-13719) installed.



# Two-Sided Cone for LT Wheels (RP6-1157)

For use with the regular-sized clamping cone when the wheel hub bore is larger than the standard cone and the cam plate clamping method is selected.



#### Cone Cover, Wheel Hub Protector (RP6-1156)

Protects the wheel hub bore from contact when clamping with the short cone (RP6-1460) is a concern.



#### Short Cone (1 ea.) (RP6-1460)

The Short Cone Kit helps provide added stability when utilizing the QD center shaft without the cam plate. Clamping cones are not to be used without the added support of the rubber pad internal clamping method (2 required).

TC3500 / TC3250 Euro-Style Tire Changers

The Large Wheel Clamping Upgrade Kit increases TC3500/TC3250 wheel service capacity to 26" wheel diameter and to 28" for the TC3510. The Large Wheel Upgrade Kit components may be ordered separately.

Note: Any increase in maximum bead loosening diameter using these kits results in a corresponding decrease in the minimum diameter.

			HP Kit	Large Wheel Kits		
	Part #	Description	20-2156-1	<b>20-2014-1</b> For 3500-SS w/o QD	<b>20-2015-1</b> For 3500-SS w/ QD	
A	RP6-G1000A8	Mounting Belt Kit	X	X	X	
В	RP6-10646	Column Spacer		X	X	
C	RP6-7900113100	Storage Bracket	X	X	X	
D	RP6-1460	Short Cone (2)	X	X	X	
E	RP6-13613	Cam Plate Spacers (4)		X	X	
F	RP6-1156	Cone Protector	X	X	X	
G	RP6-1157	Two-sided Cone		X	X	
Н	RP6-13599	Cam Plate Assembly Shown w/ RP6-13719 Rubber Pad (2)		X	X	
ı	RP6-8703	Shaft Protection Sleeve	X	X	X	
J	RP6-11522	Quick Disconnect Center Shaft	X	X	X	
K	RP6-13719	Rubber Pad (2) (See H)		X	X	



# High-Performance Upgrade Kits Provide Multiple Methods of Clamping Difficult Tire and Rim Combinations

Conventional Drop-Center Wheel With Inside Rubber Pad Clamping Using Center Support

Large Wheel Kit 

✓

High-Performance Kit ✓



Conventional Drop-Center Wheel With Inside Rubber Pad Clamping Using Added Center Shaft & Cones

Large Wheel Kit 

✓ High-Performance Kit ✓



Reverse Drop-Center Wheel With External Jaw Clamping



Conventional or Reverse Drop-Center Wheels With Cam Plate & Cone Clamping



<sup>†</sup> Part number listed is for the individual part only. An additional quantity of this part is included to complete the kit.

### PAX® Tire System Tools & Kits



#### TC3700 TC3500 Part # 20-1795-1 **Description** 20-2268-1 RP6-14783 PAX Arm with Large Roller X X RP6-41942 PAX Arm with Small Roller (2) 221-684-2 Ratchet Strap X X RP6-8703 **Brass Shaft Protector** RP6-11522 Quick Disconnect Shaft X RP6-1156 Short Cone Rim Protector Short Cone (2) RP6-1460 X RP6-4153 Stroke Limiters RP6-4100001 PAX Bead Levers (2) X X RP6-7042 Plastic Rim Protectors (4) X X

#### PAX Orbiter Workstation (20-1793-1)

The patented Orbiter Workstation simplifies the insertion and extraction of the PAX support ring. Operates with one foot pedal.





PAX Upgrade Kits used to upgrade early TC3500's may also require the Quick Disconnect Coupling Bolt and Center Support Kit (RP6-10822) to utilize the newly upgraded Quick Disconnect Threaded Center Shaft (RP6-11522) supplied in the newer PAX Upgrade Kits.





	Part #	Description	TCX575	TCX535L	TCX535	TCX515	TCX505
A	Leverless	Leverless Mount Head	X	X			
В	BPS	Bead Press System w/ two roller arms & lift/disk	X	X	X		
C	ВР	Single Bead Press Arm				X	
D	RP11-2121350	Large Pressing Cone	X	X			
E	RP11-2413305	Small Pressing Cone	X	X			
F	RP11-2202239	Pressing Cone Extension	X	X			
G	RP11-4-403749	BP Press Cone				X	
Н	RP11-8-11400087	Bolt-on Plastic Head			X	X	
I	RP11-5-490223	Plastic Shovel Protector (4)	X	X	X	X	X
J	RP11-8-11400276	Expander/Reducer Clamp		X	X	X	
K	RP11-8-11400085	Jaw Protector (8)	X	X	X	X	X
L	RP11-5-401110	6" Jaw Extender	X				
М	RP11-8-11400096	Mount Head Insert (Traditional)			X	X	X
N	RP11-8-11400293	Leverless Mount Head Insert	X	X			
0	145-341-2	Tire Inflator/Air Chuck	X	X	X	X	X
Р	RP11-3009516	Bead Lever (Standard)	X	X	X	X	X
Q	RP11-8-11400098	Bead Lever Protector Sleeve (4)	X	X	X	X	
R	RP6-G1000A11	"HM" Bead Lever			X	X	
S	RP11-2020688	Valve Stem Puller	X				
Т	RP11-2020689	Valve Core Remover	X				
U	221-659-2	Bead Starting Tool	X	X			
V	RP6-3784	Mounting Paste 3.5 kg	X	X	X	X	X
w	148-133-2	Lubrication Oil	X	X	X	X	X
Х	179-15-2	Safety Goggles	X	X	X	X	X
Υ	RP6-1506	Applicator Brush	X	X	X	X	X
Z	RP11-2202106	Rim Edge Protector	X				







#### **BP Bead Press Arm for TCX500 Family (20-2172-1)**

- The pressing head pushes the tire into the drop-center when demounting stiff sidewall tires, greatly reducing lever effort and risk of bead damage.
- The standard Press Cone used with the Bead Press Arm will press the rim onto the jaws for easier clamping of stiff tires.
- The standard Bead Press Roller keeps stiff tires under the mount head and guides the bead.
- Lifting Hook.
- May be retrofit to TCX500 units after serial number IDA000559.

#### Standard With TCX515



#### **Bead Press System for TCX500 Family (20-1996-1)**

- Patented system uniquely centers the pressing capabilities over the center of the wheel and tire to ensure maximum service strength and rigidity.
- Provides effortless assistance with most difficult tires and custom wheels up to 26" diameter.

#### **Kit includes:**

Bead Press System with Stationary Arm, Rotating Arm & Bead Lifting Arm

Small Pressing Cone (RP11-2413305) Large Pressing Cone (RP11-2121350) Pressing Cone Extension (RP11-2202239)

#### Standard With TCX575 & TCX535



Jaw Extender & Reducer (4 ea.) (RP11-8-11400276)

Extends range by 4" (Up to 26" For TCX500 Family). Reduces range by 5" (Down to 6" For TCX500 Family).



**Jaw Protectors (8 ea.) (RP11-8-11400085)** 

Polymer jaw covers prevent metal-to-metal contact when performing external clamping.



Mechanical Bead Roller For TCX505-550 (RP11-5-400900)

Optional feature used to mount stiff low-profile tires. Eliminates extra work to mount stiff tires.



#### 30" Kit For TCX550 (RP11-8-11400162)

- 6" jaw extensions with removable lands, prevent the bottom head of the tire from pushing below the rim when the top bead is being mounted.
- Includes mechanical bead roller for additional press point.
- Shorter rollers give 2" greater BPS diameter capacity.



Lube Roller For TCX515 (RP11-8-11400153)

The optional lubrication roller allows the rim and tire to be lubricated. Eases demounting effort and protects the tire and rim.



Storage Tray For TCX500-535 (RP11-8-11400187)

One tray standard on all TCX500s. Second standard on all TCX500BP. Each TCX500 can use up to 2 trays (two shown). (Accessories available separately).



Convex Rim Head For TCX550 (RP11-8-11400039)

Suitable for convex raised spoke wheels.



Polymer Mount/Demount Head With Metal Bracket (1 ea.) (RP11-8-11400087)

Replacement polymer mount/demount head with adapter. Wearing mount/demount head protects tire and rim from metal-to-metal contact damage.



Steel Mount/Demount Head (1 ea.) (RP11-5-400439)

Replacement steel mount/demount head.



Plastic Protectors for TCX575 Mounting Heads (5 ea.)(RP11-8-11400293) Polymer inserts.



#### Motorcycle Adaptor (RP11-2200277)

Raise the clamping jaws to clear the integrated disc brake or drive sprockets used on motorcycle wheels. Clamping faces are covered in plastic to prevent damage to the wheel.



Polymer Mount/Demount Head (1 ea.) (RP11-8314813)

Replacement polymer mount/demount for TCX-Series tire changers. Wearing component designed to protect tire and rim.



## Plastic Shovel Protectors (4 ea.) (RP11-5-490223)


Clip-on side shovel protectors prevent metal-to-metal contact when bead loosening low-profile tires on expensive alloy wheels, preventing damage to the wheel.



Plastic Protectors for Steel Mounting Heads (RP11-8-11400096) (10 ea.) Polymer inserts for TCX-Series steel mounting head.

### **Standard Accessories**

	Part #	Description	TCX620	TCX640
A	RP11-2005957	Steel Wheel Clamp	X	X
В	RP11-2306808	Alloy Wheel Clamp	X	X
C	RP11-2105954	Bead Lever	X	X
D	RP6-1506	Brush	X	X
E	RP6-3784	Mounting Paste	X	X
F	RP11-2200041	Alloy Wheel Clamp Jaws		X
G	RP11-3006365	Standard Lever		X
Н	RP11-2105943	Bead Guide Tube Tires		X




### **Optional Accessories**

#### TCX620HD

- **A. Quick Clamp Wing Nut (RP11-9443938)**Speeds clamping operation.
- **B. Bead-breaking disk (RP11-2016908)**For challenging wheel/tire combinations.
  Not required for most over-the-road applications.







TCX620HD

#### TCX640HD

- A. Tubeless Roller (RP11-2306040) for easy bead loosening, mounting and demounting of tubeless truck and bus tires.
- B. Self-Centering Tulip Chuck Extensions (RP11-2200239)

  Expands clamping size capacity to 56 inches.







### **Universal Series Accessories**




- A. High-Performance Bead Lever "HM" (RP6-G1000A11) Patented, high-performance bead lever dramatically reduces servicing effort. A must for servicing low-profile tires.
- **B. Bead Lever Protector Sleeve (RP6-0326)**Sleeve protects wheel flange by allowing the bead lever to slip out of the tire instead of being dragged against the rim during demounting. Box of 10 (RP6-0326-B).



- **A. Traditional Flat Design Bead Lever (RP11-3009516)**For demounting tires on conventional tire changers.
- B. Bead Lever Sleeve Protectors (4 ea.) (RP11-8-11400098)

Sleeve protects wheel flange by allowing the bead lever to slip out of the tire instead of being dragged against the rim during demounting. For use with RP6-0322 Bead Lever Tool.



#### **Additional Accessories**

- A. Valve Stem Puller (RP11-2020688)
- B. Valve Core Remover (RP11-2020689)
- C. Rim Edge Protector (RP11-2202106)



#### Bottle Oil – Lubri-Oil Air Equipment Lubrication (148-133-2)

Lubri-Oil will not emulsify in water. When the lubricator becomes contaminated with water overflow from the regulator, the oil will separate. Available in 16-oz. bottles. Twelve (12) to a case when ordered in quantity. Lubri-Oil weight is ISO32.



#### Aluminum Clamp (RP11-8-11400070)

Drop-Center Clamp can be used as a traction point or bead guide. Guides bead into drop center.



### Drop-Center Mounting Clamp (RP6-70210E)

Use mounting clamp to help position the bead into the drop-center. Not for extreme positive offset, flat-faced rims or soft-line flanges. Alternative tools: RP6-1572, RP6-7290.

### Universal Series Accessories continued...

#### A. Mounting Paste (3.5 kg) (RP6-3784)

Eases mounting of stiff low-profile tires. Aids in faster bead sealing during inflation. High-performance mounting paste is premixed to prevent incorrect mixing of water to liquid concentrates.

Also available:

- Mounting Paste, 8 (3.5 kg) Buckets (RP6-3784-B)
- Mounting Paste, 64 (3.5 kg) Buckets = 1 pallet (RP6-3784-BP)

#### B. Brush, Angled Applicator (RP6-1506)

Allows for proper application of mounting paste. Angled to allow easy access to the "toe area" of the bead most commonly damaged during mounting.



### Optional Bead Depressor Tail Helps Position Low-Profile Tires Into "Drop-Center" for Mounting and Demounting

Keeping the upper bead of the tire lubricated and pushed to the edge of the rim's drop-center is crucial. This tool should be an essential part of the mounting process.

#### 28" Bead Depressor Tail w/ Traction Beam for TC3500/TC3250 (RP6-G1000A67)

Bead Depressor Tail w/ traction beam aids in locking tire to rim & pushing low-profile tires down into drop center for mounting. Services up to 28" diameter rim.



#### EH2 Bead Depressor Block (RP6-12749)

The deeper EH2 block pushes the tire deeper into the wheel to more easily service BMW runflat tires, EH2, Motorsport and deep drop center, alloy wheels.





### Be sure to check out other Hunter literature for more quality products from Hunter Engineering.











www.Hunter.com

Form 4042-T, 11/10 Supersedes 4042-T, 12/09

